

22-23 Climate Survey for Students

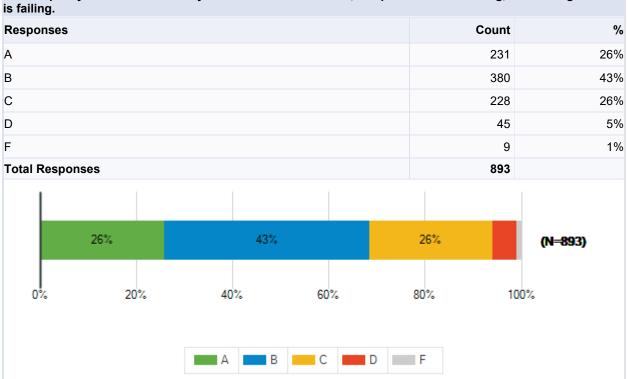
Survey Results

Wright Junior High

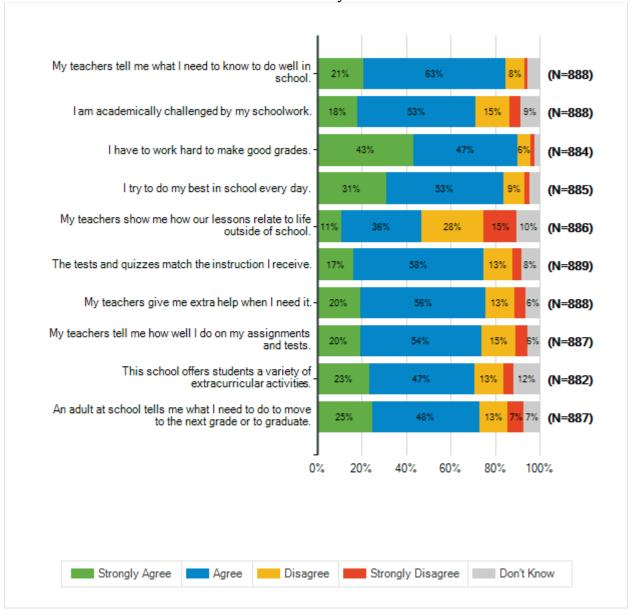
Lamar Consolidated ISD February 1 - March 21, 2023



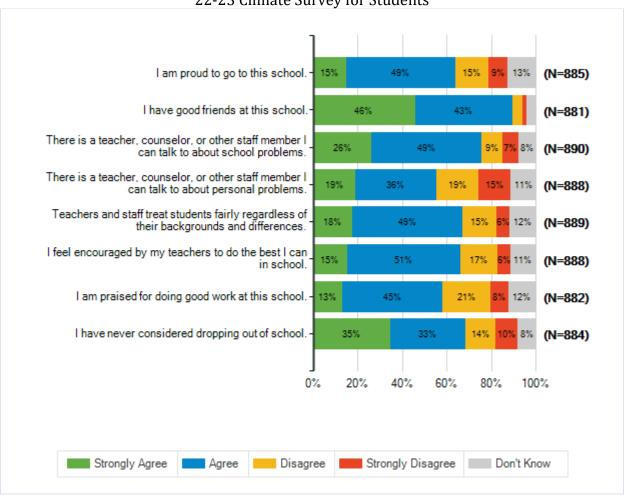
Students receive grades of A, B, C, D or F to report the quality of their work. What grade would you give the overall quality of the education at your school? On this scale, A represents outstanding, C is average and F is failing.



&r	bsp						
Нс	w strongly do you agree or d	lisagree wit	h each of th	e following sta	atements?		
		Strongly Agree	Agree	Disagree	Strongly Disagree	Don't Know	Total Responses
	My teachers tell me what I	187	563	75	15	48	
(a)	need to know to do well in school.	21%	63%	8%	2%	5%	888
	I am academically challenged	161	469	137	43	78	
(b)	by my schoolwork.	18%	53%	15%	5%	9%	888
	I have to work hard to make	384	412	52	16	20	
(c)	good grades.	43%	47%	6%	2%	2%	884
	I try to do my best in school	276	465	82	20	42	
(d)	every day.	31%	53%	9%	2%	5%	885
	My teachers show me how	97	319	246	133	91	
(e)	our lessons relate to life outside of school.	11%	36%	28%	15%	10%	886
	The tests and quizzes match	147	517	115	35	75	
(f)	the instruction I receive.	17%	58%	13%	4%	8%	889
	My togehore give me eytre	175	496	117	44	56	
(g)	My teachers give me extra help when I need it.	20%	56%	13%	5%	6%	888
	My teachers tell me how well	173	482	136	45	51	
(h)	I do on my assignments and tests.	20%	54%	15%	5%	6%	887
	This school offers students a	207	418	112	41	104	
(i)	variety of extracurricular activities.	23%	47%	13%	5%	12%	882
	An adult at school tells me	221	425	113	64	64	
(j)	what I need to do to move to the next grade or to graduate.	25%	48%	13%	7%	7%	887



&r	ıbsp						
Но	w strongly do you agree or d	isagree wit	h each of th	e following st	atements?		
		Strongly Agree	Agree	Disagree	Strongly Disagree	Don't Know	Total Responses
	I am proud to go to this	132	433	133	76	111	
(a)	school.	15%	49%	15%	9%	13%	885
	I have good friends at this	404	383	41	17	36	
(b)	school.	46%	43%	5%	2%	4%	881
	There is a teacher, counselor,	235	438	83	65	69	
(c)	or other staff member I can talk to about school problems.	26%	49%	9%	7%	8%	890
	There is a teacher, counselor, or other staff member I can	171	320	168	129	100	
(d)	talk to about personal problems.	19%	36%	19%	15%	11%	888
	Teachers and staff treat students fairly regardless of	159	436	136	54	104	
(e)	their backgrounds and differences.	18%	49%	15%	6%	12%	889
	I feel encouraged by my	136	450	149	51	102	
(f)	teachers to do the best I can in school.	15%	51%	17%	6%	11%	888
	Lam praised for doing good	115	399	189	69	110	
(g)	I am praised for doing good work at this school.	13%	45%	21%	8%	12%	882
	I have never considered	309	295	120	86	74	
(h)	dropping out of school.	35%	33%	14%	10%	8%	884

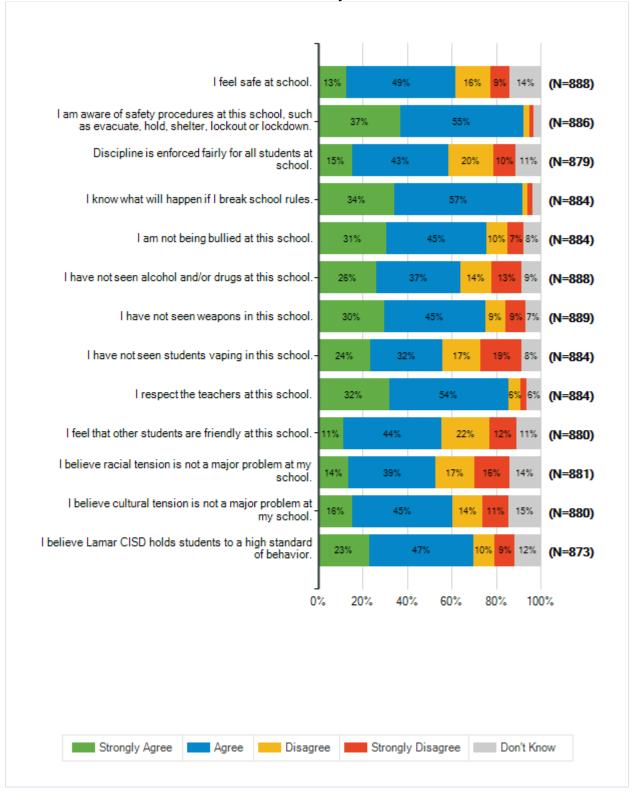


Нα	ow strongly do you agree or d	isagree wit	h each of th	e following et	atements?		
	w strongly do you agree or d	Strongly Agree	Agree	Disagree	Strongly Disagree	Don't Know	Total Response
	I receive support that	101	456	135	49	137	
a)	addresses my individual needs.	12%	52%	15%	6%	16%	878
	I receive the support I need to	173	499	101	34	76	
o)	prepare for the next grade level/life after high school.	20%	57%	11%	4%	9%	883
		130	508	129	39	78	
c)	My teacher(s) is/are available when needed.	15%	57%	15%	4%	9%	884
		126	415	180	74	90	
d)	I adapt to changes easily.	14%	47%	20%	8%	10%	885
		100	361	207	144	69	
e)	I handle frustrations well.	11%	41%	23%	16%	8%	881
	I can complete all my	132	428	185	50	85	
f)	assignments in a timely manner.	15%	49%	21%	6%	10%	880
	I receive support that addres	ses my indivi	idual needs	12% 5	2% 1	5% <mark>6%</mark> 16% (N=878)
	I receive the support I ne grade le	ed to prepare vel/life after l		20%	57%	11% 9% (N=883)
	My teacher(s) is/are	e available wl	hen needed	15%	57%	15% 9% (N=884)
	I	adapt to char	nges easily	14% 4	7% 2	8% 10% (N=885)
		l handle frusti	rations well	11% 41%	23%	16% 8% (N=881)
	I can complete all my assignr	ments in a tim	ely manner	15%	49%	21% 6% 10% (N=880)
			0%	% 20%	40% 60%	80% 100%	
	Strongly Agree	Agree	Disagre	Ctron	gly Disagree	Don't Know	,

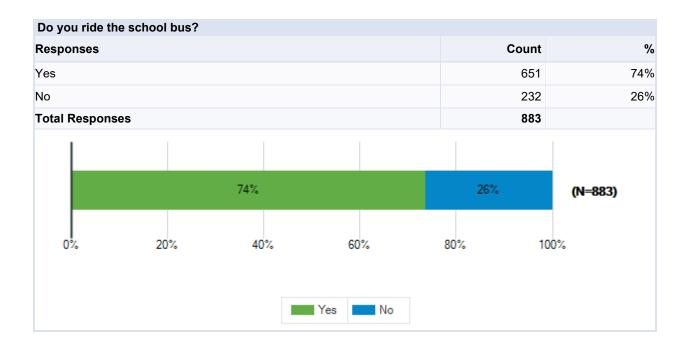
&r	bsp						
Нс	ow strongly do you agree or d	lisagree with	each of the	following sta	tements?		
		Strongly Agree	Agree	Disagree	Strongly Disagree	Don't Know	Total Responses
	A principal, teacher, guidance counselor, or college &	0	0	0	0	0	
(a)	career facilitator has given me advice on how to apply for scholarships.	0%	0%	0%	0%	0%	0
	A principal, teacher, guidance counselor, or college & career facilitator has given	0	0	0	0	0	
(b)		0%	0%	0%	0%	0%	0
	A principal, teacher, guidance counselor, or college &		0	0	0	0	
(c)	career facilitator has explored post-high school career and education paths with me.	0%	0%	0%	0%	0%	0
	TI	here were n	o response	es to this qu	estion.		

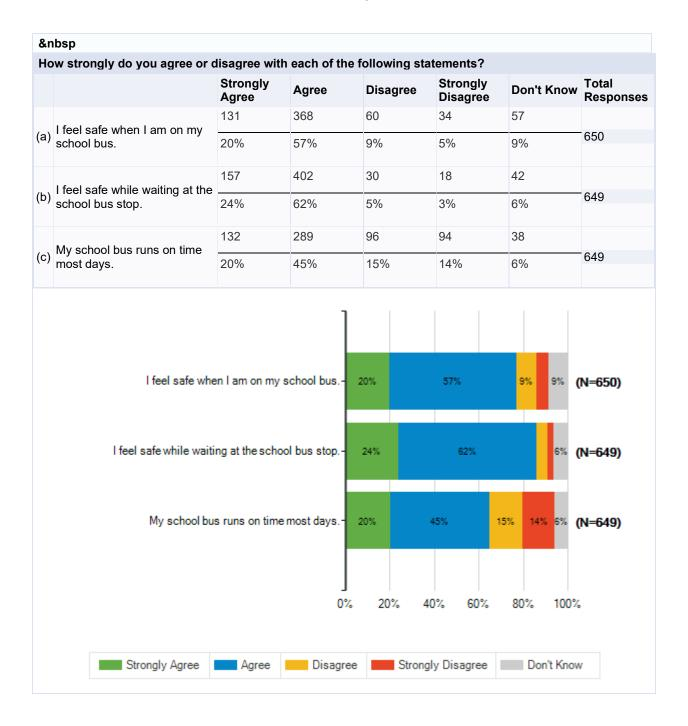
	w strongly do you agree or d	lisagree wit	h each of the	e following st	atements?		
		Strongly Agree	Agree	Disagree	Strongly Disagree	Don't Know	Total Responses
		366	428	46	27	23	
a)	My parents/guardians ask me about my day at school.	41%	48%	5%	3%	3%	890
	My parents/guardians	169	378	215	52	75	
o)	participate in school activities with me.	19%	43%	24%	6%	8%	889
	My parents/guardians	197	382	146	33	129	
c)	communicate with my teachers about how I am doing in school.	22%	43%	16%	4%	15%	887
	My parents/guardians or	302	433	68	34	51	
d)	other family members help me with my homework if I ask.	34%	49%	8%	4%	6%	888
	My parents/guardians ask me	e about my da	av at school	41%	48%		N=890)
	My parents/guardians ask me	e about my da	ay at school	41%	48%		N=890)
	My parents/guardians ask me						N=890)
	My parents/guardians ask me My parents/guardians parti				48% 43%		N=890) (N=889)
	My parents/guardians parti	cipate in scho	ool activities with me.			24% 5% 8% (
	My parents/guardians partion My parents/guardians commabout I My parents/guardians or other	cipate in scho unicate with how I am doir	ool activities with me. my teachers ng in school.	19%	43%	24% 5% 8% (N=889)
	My parents/guardians partion My parents/guardians commabout I My parents/guardians or other	cipate in scho unicate with how I am doir family memb	ool activities with me. my teachers ng in school.	19%	43%	24% 5% 8% (N=889) N=887)
	My parents/guardians partion My parents/guardians commabout I My parents/guardians or other	cipate in scho unicate with how I am doir family memb	ool activities with me. my teachers ng in school.	19% 22% 34%	43%	24% 5% 8% (N=889) N=887) N=888)
	My parents/guardians partion My parents/guardians commabout I My parents/guardians or other	cipate in scho unicate with how I am doir family memb	with me. my teachers ng in school. pers help me work if I ask.	19% 22% 34%	43% 43% 49%	24% 6% 8% (N=889) N=887) N=888)

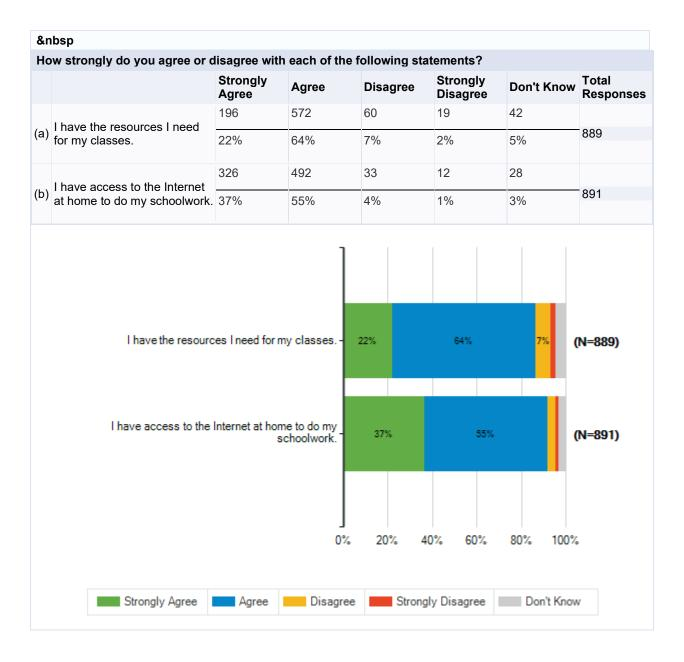
	bsp						
Ho	w strongly do you agree or d		h each of th	e following sta			Total
		Strongly Agree	Agree	Disagree	Strongly Disagree	Don't Know	Total Responses
		115	433	138	79	123	
(a)	I feel safe at school.	13%	49%	16%	9%	14%	888
	I am aware of safety procedures at this school,	327	491	23	15	30	
(b)	such as evacuate, hold, shelter, lockout or lockdown.	37%	55%	3%	2%	3%	886
	Discipling is enforced fairly	136	378	177	88	100	
(c)	Discipline is enforced fairly for all students at school.	15%	43%	20%	10%	11%	879
	I know what will happen if I	304	508	21	19	32	
(d)	break school rules.	34%	57%	2%	2%	4%	884
	I am not being bullied at this	272	395	85	64	68	
(e)	school.	31%	45%	10%	7%	8%	884
	I have not seen alcohol	234	332	126	117	79	
(f)	and/or drugs at this school.	26%	37%	14%	13%	9%	888
	I have not seen weapons in	267	400	81	81	60	
(g)	this school.	30%	45%	9%	9%	7%	889
	I have not seen students	209	284	152	164	75	
(h)	vaping in this school.	24%	32%	17%	19%	8%	884
	I reapport the tapphere at this	282	473	50	23	56	
(i)	I respect the teachers at this school.	32%	54%	6%	3%	6%	884
	I feel that other students are	99	388	192	104	97	
(j)	friendly at this school.	11%	44%	22%	12%	11%	880
	I believe racial tension is not	121	345	152	138	125	
(k)	a major problem at my school.	14%	39%	17%	16%	14%	881
	I believe cultural tension is	137	393	121	101	128	
(I)	not a major problem at my school.	16%	45%	14%	11%	15%	880
	I believe Lamar CISD holds	202	406	85	76	104	
(m)	students to a high standard of behavior.	23%	47%	10%	9%	12%	873

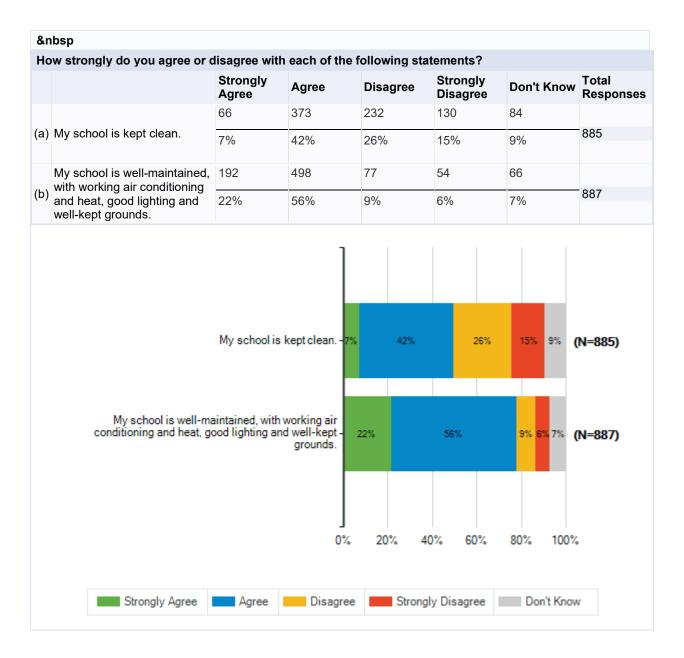


Dи	llying						
		Strongly Agree	Agree	Disagree	Strongly Disagree	Don't Know	Total Responses
	If I tell a teacher or other adult that someone is bullying me,	162	426	96	67	132	
a)		18%	48%	11%	8%	15%	883
	Students here make it clear	77	246	245	193	120	
b)	that bullying is not tolerated.	9%	28%	28%	22%	14%	881
	Teachers here make it clear	269	425	73	46	69	
c)	that bullying is not tolerated.	30%	48%	8%	5%	8%	882
	If I tell a teacher or oth bullying me, that person v			18%	48% 1	11% 8% 15% (N=883)
				18%	48% 1	11% 8% 15% (N=883)
		will do someth	ing to help.	18%	48% 1		N=883) N=881)
	bullying me, that person v	will do someth	ling to help.				
	bullying me, that person v	will do someth	lying is not tolerated.			22% 14% (
	bullying me, that person v Students here make it	will do someth	llying is not tolerated.	% 28%	28%	22% 14% (N=881)
	bullying me, that person v Students here make it	will do someth	llying is not tolerated.	% 28%	28%	22% 14% (N=881) N=882)
	bullying me, that person v Students here make it	will do someth	llying is not tolerated.	% 28%	28%	22% 14% (N=881) N=882)



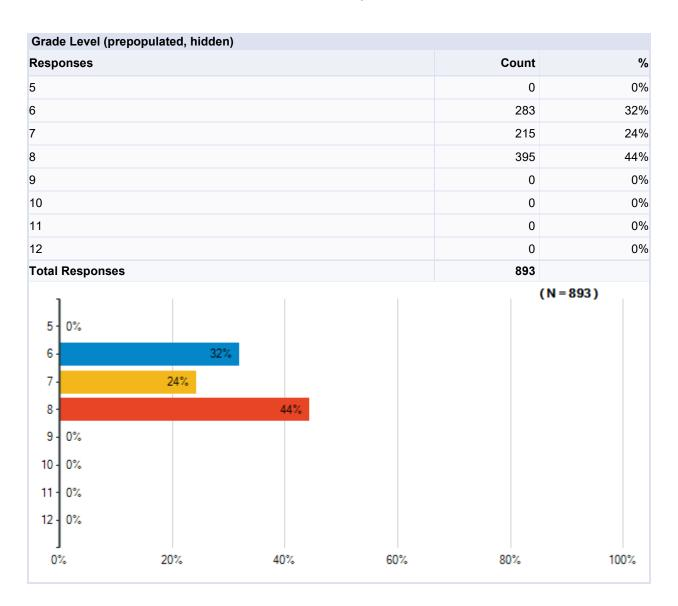


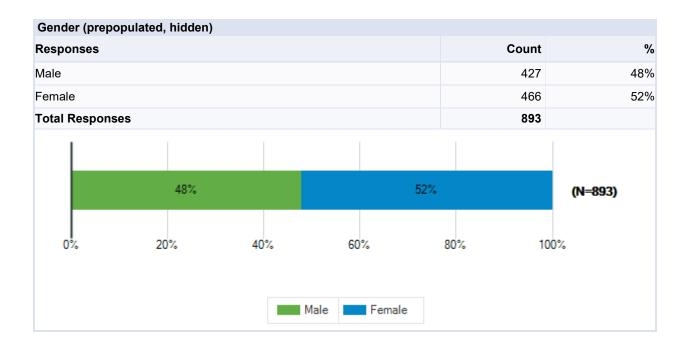




Overall Perceptions of Equity Thinking about Lamar CISD, how strongly do you agree or disagree with each of the following statements? Strongly Strongly Agree Disagree **Don't Know** Agree Disagree Responses 198 445 34 28 175 All students have equitable 880 (a) access and opportunity to 23% 51% 4% 3% 20% succeed. 137 435 29 26 252 The district distributes (b) resources equitably to all 879 16% 49% 3% 3% 29% schools in the district. The campus equitably 169 454 30 22 204 represents students and (c) families of diverse 879 19% 52% 3% 23% 3% backgrounds. 109 373 44 26 330 (d) Curriculum materials are culturally diverse. 882 12% 42% 5% 3% 37% All students have equitable access and opportunity to 23% 51% 20% (N=880)succeed. The district distributes resources equitably to all 49% 29% (N=879)schools in the district. The campus equitably represents students and families 52% 23% (N=879)of diverse backgrounds. Curriculum materials are culturally diverse. - 12% 37% (N=882) 0% 20% 40% 60% 80% 100% Strongly Agree Strongly Disagree Don't Know Agree Disagree

Culture and Climate Thinking about your school, how strongly do you agree or disagree with each of the following statements? Strongly Strongly Agree Disagree **Don't Know** Agree Disagree Responses 244 492 20 16 113 School leaders and staff at (a) my school are welcoming to 885 28% 56% 2% 2% 13% families of all cultures. School leaders and staff at 483 23 15 215 148 my school are welcoming to 884 families of all economic 24% 55% 3% 2% 17% backgrounds. School leaders and staff at 226 501 18 10 128 my school are welcoming to (c) families of all 883 26% 57% 2% 1% 14% races/ethnicities. 225 501 16 11 130 School leaders and staff at (d) my school are welcoming to 883 25% 57% 2% 1% 15% families of all religions. School leaders and staff at 233 489 24 15 122 my school are welcoming to 883 families who speak 26% 55% 3% 2% 14% languages other than English. School leaders and staff at my school are welcoming to 28% 56% 13% (N=885)families of all cultures. School leaders and staff at my school are welcoming to 24% 55% (N=884)families of all economic backgrounds. School leaders and staff at my school are welcoming to 26% 57% 14% (N=883)families of all races/ethnicities. School leaders and staff at my school are welcoming to 25% 57% 15% (N=883) families of all religions. School leaders and staff at my school are welcoming to 26% 55% (N=883)families who speak languages other than English. 0% 20% 40% 60% 80% 100% Strongly Agree Agree Disagree Strongly Disagree Don't Know



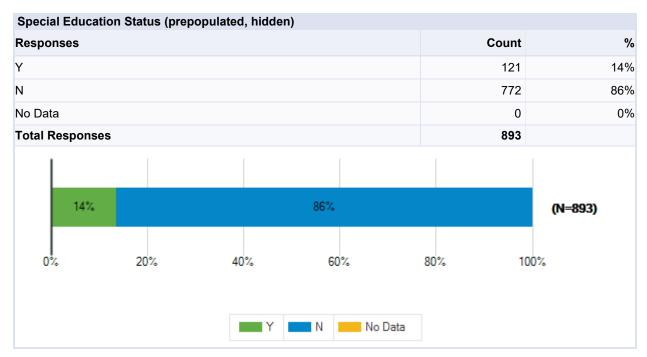


Free or Reduced Price Meal S	iaius (prepopui	ateu, muuem)				
Responses				Count		%
NOT ECON DIS				106		12%
ELIGIBLE FREE				48		5%
No Data				701		78%
ELIGIBLE REDUCE				2		0%
OTH ECON DISADV				36		4%
Total Responses				893		
NOT ECON DIS- ELIGIBLE FREE - 5% No Data - ELIGIBLE REDUCE - 0% OTH ECON DISADV - 4%				78%		
0%	20%	40%	60%	80%	10	00%

Language Spoken at Home(prepopulated, hidden)	01	0/
Responses	Count	%
AFRIKAANS	1	0%
AKAN	1	0%
ALBANIAN, TOSK	0	0%
AMHARIC	3	0%
ARABIC	5	1%
BALINESE	0	0%
BENGALI	1	0%
BOSNIAN	0	0%
BURMESE	0	0%
CAMBODIAN	2	0%
CANTONESE	1	0%
CEBUANO	2	0%
CHAOCHOW/TEOCHIU	0	0%
CHINESE	0	0%
CROATIAN	1	0%
CROW	0	0%
CZECH	0	0%
EFIK	0	0%
ENGLISH	640	72%
ESKIMO	0	0%
ESTONIAN	0	0%
ETHIOPIC	1	0%
EWE	0	0%
FARSI	1	0%
FINNISH	0	0%
FRENCH	4	0%
FUKIEN/HOKKIEN	0	0%
GERMAN	0	0%
GUJARATI	5	1%
HAINANESE	0	0%
HAITIAN-CREOLE	0	0%
HAKKA	0	0%
HAUSA	0	0%
HEBREW	0	0%
HINDI	8	1%
HUNGARIAN	0	0%
IBO/IGBO	7	1%
		0%

22 25 diffiate but vey for betweenes		
INDONESIAN	0	0%
ITALIAN	0	0%
JAPANESE	0	0%
KACHE	0	0%
KONKANI	0	0%
KOREAN	1	0%
KRIO	0	0%
KURDISH	0	0%
LAOTIAN	0	0%
LINGALA	0	0%
LITHUANIAN	0	0%
LUGANDA	1	0%
MALAY	0	0%
MALAYALAM	4	0%
MANDARIN	2	0%
MANDE	0	0%
MARATHI	0	0%
NATIVE AMERICAN LANGUAGES	0	0%
NEPALI	0	0%
NORWEGIAN	0	0%
No Data	2	0%
ORIYA	0	0%
OTHER LANGUAGES	6	1%
PANJABI	2	0%
PASHTO	2	0%
PILIPINO	2	0%
POLISH	0	0%
PORTUGUESE	1	0%
RUSSIAN	0	0%
SAMOAN	0	0%
SERBIAN	0	0%
SHANGHAI	0	0%
SHONA	0	0%
SIKKIMESE	0	0%
SINDHI	1	0%
SINHALESE	0	0%
SOMALI	0	0%
SOTHO	0	0%
SPANISH	147	16%
SWAHILI	0	0%
SWEDISH	0	0%

TAIWANESE/FORMOSAN/MIN NAN	0	0%
TAMIL	0	0%
TELUGU	0	0%
THAI	0	0%
TIBETAN	0	0%
TIGRINYA	3	0%
TIWA	0	0%
TURKISH	1	0%
UKRAINIAN	0	0%
URDU	13	1%
VIETNAMESE	13	1%
YORUBA	9	1%
Total Responses	893	





esponses hite	Count	%
hite		
, inte	443	50%
ian	96	11%
nerican Indian or Alaskan Native	40	4%
ack or African American	309	35%
ative Hawaiian or Other Pacific Islander	5	1%
etal Responses	893	
Asian - 11% American Indian or Alaskan Native - 4% Black or African American - 35% Native Hawaiian or Other Pacific Islander - 1%		(N = 893)

